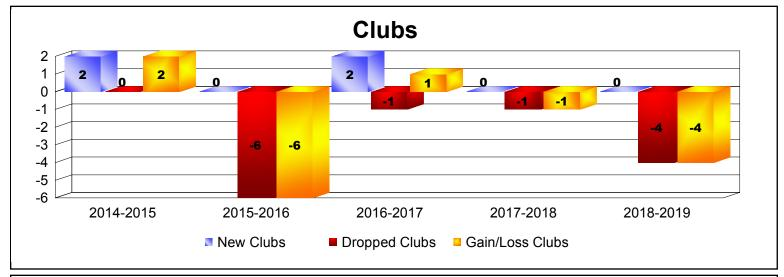
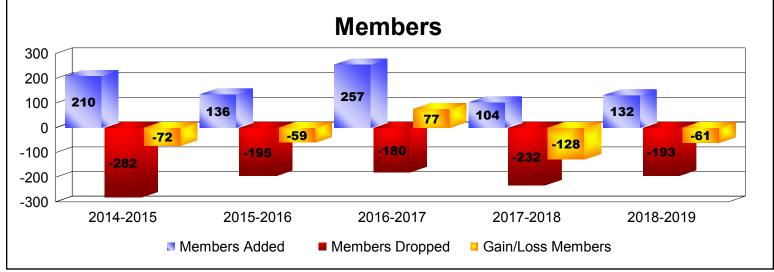
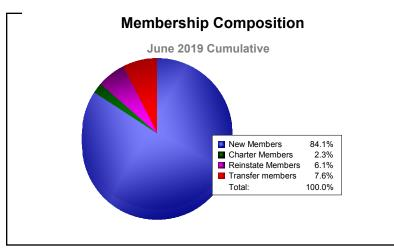
District 31 N

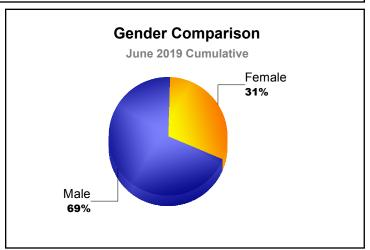
As of June 2019 Cumulative

Year	New Clubs	Dropped Clubs	Gain/ Loss Clubs	New Members	Charter Members	Reinstate Members	Transfer Members	Total Member Added	Total Members Dropped	Gain/ Loss Members
2014-2015	2	0	2	131	50	1	28	210	-282	-72
2015-2016	0	-6	-6	119	3	4	10	136	-195	-59
2016-2017	2	-1	1	187	52	7	11	257	-180	77
2017-2018	0	-1	-1	98	0	1	5	104	-232	-128
2018-2019	0	-4	-4	111	3	8	10	132	-193	-61
Average	1	-2	-2	129	22	4	13	168	-216	-49









MBR0065 Page 1 of 1 10/3/2019 3:10:12PM